

Florida Department of Health 2023 Part C Early Steps Family Survey Program Report Guide: West Central Early Steps



Summary

The 2023 Part C Early Steps Family Survey Program Report summarizes this year's results for West Central Early Steps. This report contains an overview of the data collected from families participating in Part C who responded to surveys distributed by your Early Steps program. The survey was distributed in an effort to collect data for the State Performance Plan's Indicator #4: Family Outcomes. Indicator #4 pertains to the percent of families participating in Part C who report that early intervention services have helped the family: a) know their rights; b) effectively communicate their children's needs; and c) help their children develop and learn.

For this year's survey administration, paper surveys were distributed across 15 Local Early Steps (LES) programs. Families were also given the option of completing an online version of the survey. Of the 2,773 families who were eligible to receive a survey across the state, a total of 1,518 surveys were returned, equating to an overall return rate of 54.74% (1,518/2,773). Surveys were distributed to families between February 1st and May 1st, 2023.

Of the 206 surveys returned for West Central Early Steps, most families submitted electronic surveys, with 185 surveys completed online and 21 paper surveys returned. Each family was asked to report where the survey was completed. For West Central Early Steps, most surveys were completed in the home (96%).

Interpreting Your Report

Overview (p.1)

The "Overview" section of the program report contains information about the total number of families who were eligible to receive a survey, number of survey respondents, and the return rate for your program. The state's overall figures have been included in this section for comparison purposes. A degree of caution should be exercised when interpreting the survey results. For example, 60% (N=9) of programs had fewer than 100 surveys returned. As a consequence, for some programs, the completed sample sizes may be insufficient for their survey results to be interpreted with a high degree of confidence at the program level.

The table below illustrates the number of returned surveys (or completed sample size) required for five varying population sizes to have a high level of confidence in the data (at a 95% confidence level and a 5% margin of error).

Population Size	Number of Returned Surveys Required	
100	80	
250	152	
500	217	
1,000	278	
10,000	370	

A program, for example, with a population of 100 families receiving early intervention services would require 80 returned surveys to get results that reflect the target population as closely as possible (i.e., a high degree of confidence). If 75% of the respondents indicated a strong level of satisfaction for a specific item, then there would be a high degree of certainty (95% certain) that if the entire relevant population had responded to this item, between 70% and 80% would have also had strong levels of satisfaction. If, on the other hand, this same program only had a completed sample size of 30, then the margin of error would increase significantly to 13%. Thus, if 75% of respondents indicated a strong level of satisfaction for the very same item, then if the entire relevant population responded, it would be much harder to predict the outcome since the margin of error is much greater (62% to 88%). For more information about sample sizes, please visit the following website: http://www.surveysystem.com/sscalc.htm.

Part C Office of Special Education Programs (OSEP) Indicator #4 (p.1)

The standards set for each of the elements of SPP/APR Indicator #4 are outlined below:

Indicator #4a: Percent of families participating in Part C who report that early

intervention services have helped the family know their rights.

Standard: Item #19: "Over the past year, Early Steps services have helped me

and/or my family, know about my child's and family's rights

concerning Early Steps services."

Indicator #4b: Percent of families participating in Part C who report that early

intervention services have helped the family effectively communicate

their children's needs.

Standard: Item #17: "Over the past year, Early Steps services have helped me

and/or my family, communicate more effectively with the people who

work with my child and family."

Indicator #4c: Percent of families participating in Part C who report that early

intervention services have helped the family help their children

develop and learn.

Standard: Item #21: "Over the past year, Early Steps services have helped me

and/or my family, understand my child's special needs."

This year's FDOH-established targets for the three Indicator #4 sub-indicators 4a, 4b, and 4c are reflected in Florida's State Performance Plan (SPP), and are as follows: 4a = 88.5%, 4b = 84.2%, and 4c = 94.0%. The LES and overall state percentages are also included for comparison purposes. Again, please keep in mind that the number of respondents plays a significant role in interpreting your results. The percentages reported for programs with low numbers of returns are likely to have higher standard errors from the mean and thus their results may not be a good representation of these programs' population's views.

Child Demographics (p.1)

For programs with 10 or more returned surveys, child demographic information provided by respondents has been included in the report. The three demographic items are Race/Ethnicity, Gender, and Child Ever Enrolled in Medicaid. For each of these items, the report contains the number as well as the percentage of surveys returned by response option (e.g., Male, Female, or Unknown for results by gender). Please keep in mind that these percentages have been rounded to the nearest whole number; therefore results may not add to 100%. The report also includes pie/bar charts to help illustrate your program's child demographic data based on families who returned the surveys. In order to protect family confidentiality, demographic data are not reported where there were less than 10 respondents.

Item Rankings (p. 2)

All twenty-two items from the "Impact of Early Steps Services on Your Family" scale were ranked based on calculated means. For each survey item, a mean score between 1 and 6 was calculated across respondents answering the item. Scores were calculated by summing the response choices, which range from 1 to 6 (1 = Very Strongly Disagree to 6 = Very Strongly Agree), for each item and dividing by the number of responses to the item, thus calculating a mean score for each item. A mean score of 5 or above translates to respondents reporting a strong level of endorsement to the item. For each item listed, the item number is noted for ease of reference. The items showing the highest levels of family endorsement are located at the top of the table, and those with the lowest levels of endorsement can be found toward the bottom.

What does this mean for our program?

The reports are intended to share important feedback regarding which families responded to the survey and the extent to which they agreed that the early intervention services provided by West Central Early Steps from June 2022 to May 2023 helped them in three key areas. Overall return rates should be used to gauge whether or not the number of respondents participating in the survey is sufficient for capturing a representative view of parent perceptions in your program. Low return rates may indicate a need for implementation of pre-distribution notices or follow-up activities during the next round of survey distribution (for example, reminder emails could be sent to parents one week after surveys have been distributed). If child demographic data have been included in your report, this information can be compared to your program's child count figures in specific ethnicity or gender groups to determine if results are applicable across groups.

The Part C OSEP Indicator #4 percentages located on the report's first page provide a snapshot of how your program compares with the overall state results for Indicator #4 (sections a, b and c). When program scale percentages are lower than state percentages, these may be indicators of areas in need of improvement within your program. However, if program percentages are higher than the state's overall percentages, this does not automatically indicate that these areas are performing adequately.

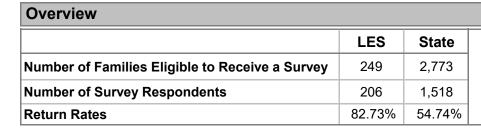
For more details regarding areas of strength and weakness in your program, refer to the "Item Ranking" section. The item rankings pinpoint specific areas that are performing best within your program as well as areas that may require more attention. This information may be used to address areas in need of attention in hopes of improving services for families participating in Part C and receiving Early Steps services in your program.

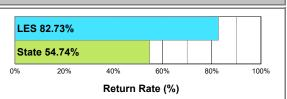


Florida Department of Health 2023 Part C Family Survey Report



West Central Early Steps





Part C OSEP Indicator #4

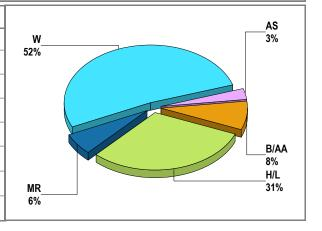
Percent of families participating in Part C who report that early intervention services have helped the family:

- A. Know their rights
- B. Effectively communicate their children's needs
- C. Help their children develop and learn

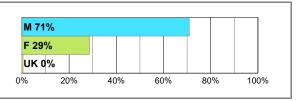
State Target	State % Agree LES % Agree	
88.5%	78.5%	83.0%
84.2%	74.6%	78.6%
94.0%	87.9%	94.7%

Child Demographics*

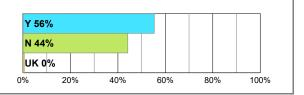
Race/Ethnicity	Count	Percent _†
American Indian/Alaska Native (Al/AN)	0	0%
Asian (AS)	6	3%
Black/African American (B/AA)	17	8%
Hispanic/Latino (H/L)	64	31%
Multi-racial (MR)	12	6%
Native Hawaiian/Other Pacific Islander (NH/PI)	0	0%
White (W)	106	52%
Unknown (UK)	1	0%



Gender	Count	Percent _†
Male (M)	146	71%
Female (F)	59	29%
Unknown (UK)	1	0%



Child Ever Enrolled in Medicaid	Count	Percent _t
Yes (Y)	114	56%
No (N)	91	44%
Unknown (UK)	1	0%



^{*}Demographic data are not reported when there are less than 10 respondents. †Percentages have been rounded and as a result may not add to exactly 100%.

2023 Family Survey - Item Ranking

Item #	Item	LES	State
	Over the past year, Early Steps services have helped me and/or my family:		
20	- do things with and for my child that are good for my child's development.	4.94	5.12
6	- get the services that my child and family need.	4.93	4.98
4	- know where to go for support to meet my child's needs.	4.90	4.92
21	- understand my child's special needs.	4.90	5.07
15	- feel that my child will be accepted and welcomed in the community.	4.90	4.99
22	- feel that my efforts are helping my child.	4.89	5.10
18	- understand the roles of the people who work with my child and family.	4.87	4.98
9	- make changes in family routines that will benefit my child with special needs.	4.86	4.99
13	- understand how the Early Steps system works.	4.85	4.92
14	- be able to evaluate how much progress my child is making.	4.85	4.98
7	- feel more confident in my skills as a parent.	4.84	4.95
19	- know about my child's and family's rights concerning Early Steps services.	4.82	4.93
11	- do activities that are good for my child even in times of stress.	4.82	4.96
17	- communicate more effectively with the people who work with my child and family.	4.82	4.99
3	- improve my family's quality of life.	4.82	4.99
16	- feel that my family will be accepted and welcomed in the community.	4.81	4.95
12	- feel that I can get the services and supports that my child and family need.	4.80	4.94
10	- be more effective in managing my child's behavior.	4.80	4.93
5	- know where to go for support to meet my family's needs.	4.80	4.82
2	- know about services in the community.	4.71	4.72
1	- participate in typical activities for children and families in my community.	4.69	4.66
8	- keep up with friendships for my child and family.	4.67	4.76

For questions regarding your results, please contact:

Marisol Rose Early Steps Program Division of Children's Medical Services Florida Department of Health 4052 Bald Cypress Way, BIN A-06 Tallahassee, FL 32399-1707 Phone: (850) 938-9198

Email: <u>Marisol.Rose@flhealth.gov</u>

To view Florida's Part C State Performance Plan, please visit the following Web link:

Performance and Accountability Archives - FDOH Early Steps (floridaearlysteps.com)